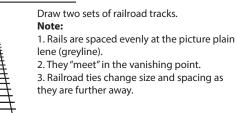
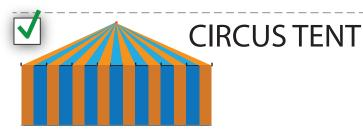


RAILROAD TRACKS



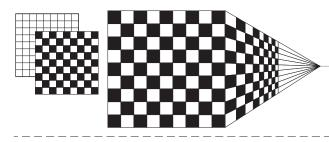


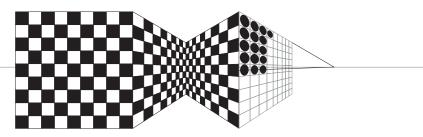
Draw receding lines to the vanishing point. Draw straight lines to the grey line. Color in the stripes as shown. **Note:**

Changing the direction of the stripes at the black line creates an illusion of the stripes "bending" here.

COMBINING GRIDS

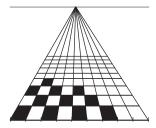
You can have multiple vanishing points!





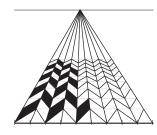
BENT CHECKERBOARD On t

On the next page: Draw a flat grid with a pencil. Then choose a folded or a waved surface to complete with a pen.



Flat checkerbord

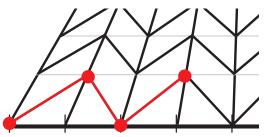
Use the "diagonal" method for this checkerboard.

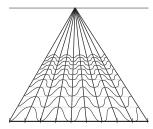


Folded checkerbord

 Use the "diagonal" method to draw the basic flat grid.
Connect the opposite corners of each

grid cell to draw a horizontal zig-zag line.





Waved checkerbord

 Use the "diagonal" method to draw the basic flat grid.
Connect the opposite corners of each grid cell with a S-curve.

